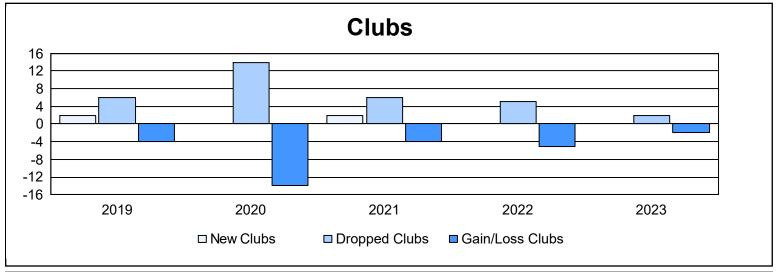
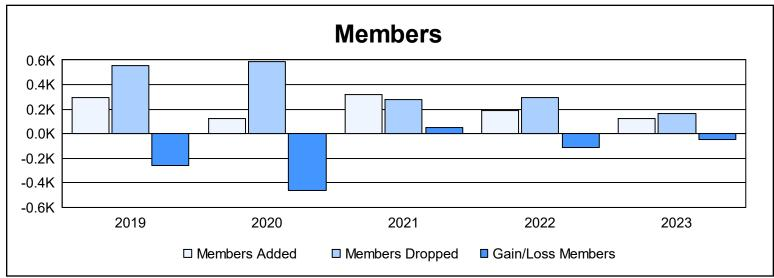
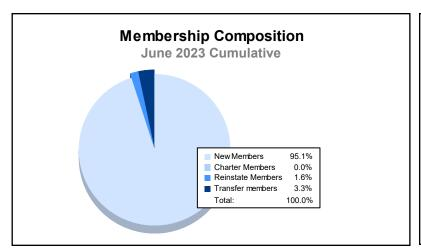
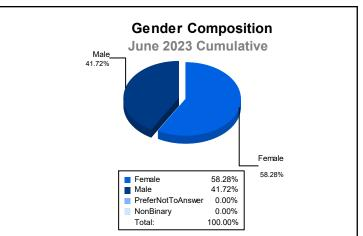
District O 2 As of June 2023 Cumulative

Year	New Clubs	Dropped Clubs	Gain/ Loss Clubs	New Members	Charter Members	Reinstate Members	Transfer Members	Total Member Added	Total Members Dropped	Gain/ Loss Members
2018-2019	2	6	-4	224	57	5	6	292	555	-263
2019-2020	0	14	-14	107	1	5	10	123	584	-461
2020-2021	2	6	-4	261	47	3	10	321	274	47
2021-2022	0	5	-5	169	2	9	6	186	298	-112
2022-2023	0	2	-2	116	0	2	4	122	167	-45
Average	1	7	-6	175	21	5	7	209	376	-167









MBR0065 Page 2 of 2 5/10/2024 0:27:46PM